



This is how you dare.

Dare to challenge the status quo and find greater courage without fear of failure, Challenge tradition and prejudice to find opportunities for innovation. Be in charge of today through passion and effort, Open up the world of tomorrow using your own standards, not the world's. Do not hesitate, but stay bold and go for those big dreams. Dare to be you.




The answer is you.

Stand strong. Have faith in yourself,

then see your true strengths unleashed.







Question the old rules.

The 'Parametric Dynamics' design accentuates geometric aesthetics of the elongated hood and sleek roof lines, completing the visionary and innovative style.

Parametric Jewel Surface

Three sections emerge out of three bold-edged lines intersecting at a single point, creating three different colors of light.





Parametric Jewel Pattern Grille

The stereoscopic Parametric Jewel-pattern design highlights the depth of the front grille, making it resemble diamond-cut gemstones, and the bold and elongated front headlights come together to give Elantra its front sporty look. The edgy spoiler on the trunk and the integrated all-in-one taillight - representing Hyundai with its distinct H-shape design help to create a high-tech, futuristic rear look.





LED Headlights 17" Alloy Wheels & Tires



H-Tail Lamp

Bring the limelight to you.

Bigger, longer, and lower than ever.

Elantra's sporty look and elaborate lines highlight its bold presence.







Most sensuous.

The Immersive Interface cocoons the driver like a cockpit that surrounds the pilot, offering easier control and an enveloping, advanced driving experience.

Immersive Interface

The 10.25" cluster display and 8" audio display deliver a fully immersive space, tilted 10 degrees toward the driver for easier control and a high-tech feel.

Electric Parking Brake with Auto Hold

Simply engage/disengage the parking brake with a single switch. The electric parking brake comes with Auto Hold, which keeps the vehicle stationary while stopped.

BOSE Premium Sound System

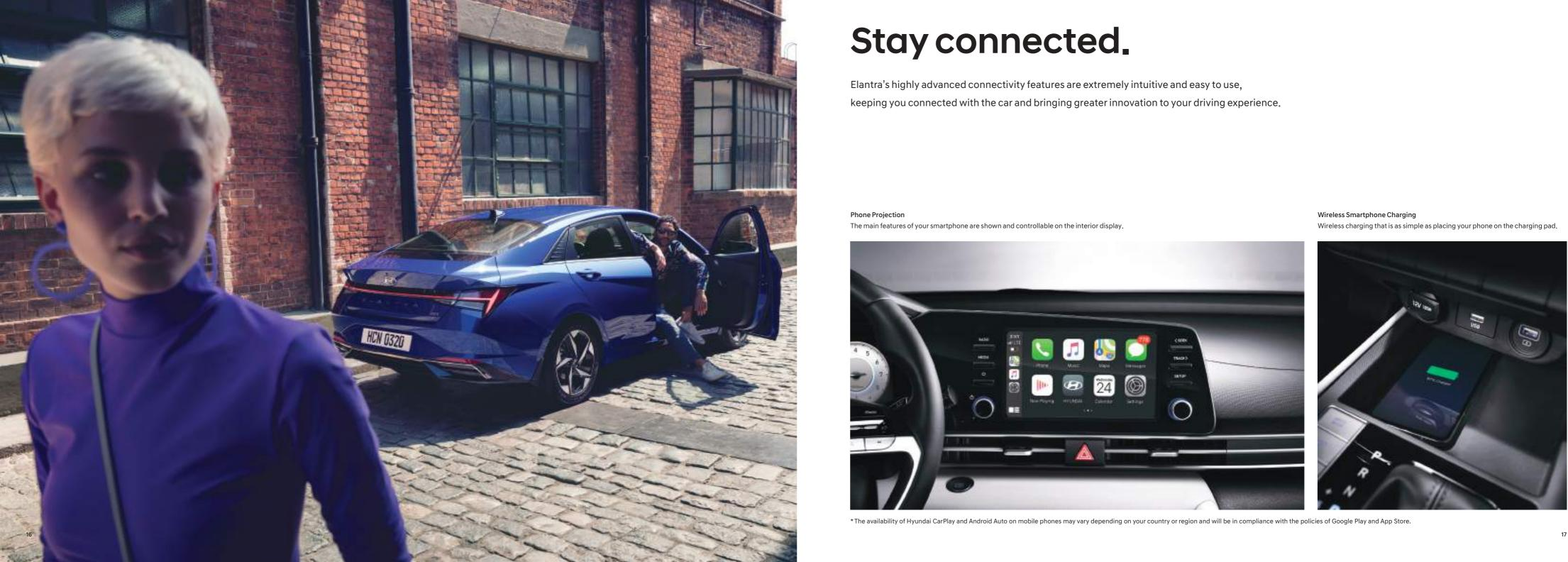
Elantra's 8 high-performance speakers deliver precise, powerful sound, ranging from low- to high-pitched tones at volumes that adjust according to the speed of your vehicle.











Make your move.

Elantra's newly developed 3rd generation platform delivers agile handling and stability powered by a fuel-efficient engine, giving you optimal driving performance wherever you go.

Gamma 1.6 MPi Gasoline Engine

127,5 Max. Power 15,77 Max. Torque (kg·m/4,850rpm)

Smartstream G2.0 Gasoline Engine





Hyundai SmartSense



Forward Collision-Avoidance Assist

If the preceding vehicle suddenly slows down, or if a forward collision risk is detected, such as a stopped vehicle or a pedestrian in front, it provides a warning. After the warning, if the risk of collision increases, it automatically assists with emergency braking. While driving, if there is a risk of collision with a cyclist, it automatically assists with emergency braking. If there is a risk of collision with an oncoming vehicle while turning left at an intersection, it automatically assists with emergency braking.





Blind-Spot Collision-Avoidance Assist

When operating the turn signal switch to change lanes, if there is a risk of collision with a rear side vehicle, it provides a warning. After the warning, if the risk of collision increases, it automatically controls the vehicle to help avoid a collision.

Driver Attention Warning

Displays the driver's attention level while driving. Provides a warning when signs of driver inattentiveness are detected, and recommends a rest if needed. The driver should stop and park in a safe place and get plenty of rest before driving. During a stop, the driver is alerted if the leading vehicle departs.



Smart Cruise Control

Smart Cruise Control helps maintain distance from the vehicle ahead and drive at a speed, set by the driver. The vehicle stops automatically and starts automatically if the vehicle in front starts in a short time. If a period of time has elapsed, start again by pressing the accelerator pedal or operating the switch.





Lane Following Assist

Detects lane and vehicle ahead on the road with a front view camera on the front windshield, and assists the driver's steering to help keep the vehicle centered between the lanes.

Rear Cross-Traffic Collision-Avoidance Assist

If there is a risk of collision with an oncoming vehicle on the left or right side while reversing, it provides a warning. After the warning, if the risk of collision increases, it automatically assists with emergency braking.

You lead. We're right beside you.

For those who dare to be courageous and are unafraid of failure, The all-new Elantra is with you.



Features



Projector Headlights



LED Headlights



Black Radiator Grille



Chrome Radiator Grille



Bulb Rear Combination Lamp



LED + Bulb Rear Combination Lamp



LED Rear Combination Lamp



Exterior Sideview Mirrors (heated, power folding, LED turn signal indicators)



15" Steel Wheel & Wheel Cover



15" Alloy Wheel



16" Alloy Wheel



17" Alloy Wheel



Basic Audio System



8" Display Audio System (matt, when selecting 4.2" color LCD cluster display)



10.25" Full Color Cluster Display



Memory System For Driver's Seat



Manual Air Conditioner



Dual Full Auto Air Conditioner




Ventilated Front Seats




Heated rear seats

Colors

Interior colors





Exterior colors



Specifications

Туре	Gamma 1.6 MPi	Smartstream G2.0
Engine type	DOHC	DOHC
Displacement (cc)	1,591	1,999
Max. Power (ps / rpm)	127.5/6,300	159/6,200
Max. Torque (kg·m / rpm)	15.77/4,850	19.5/4,500
Brakes		
Front	Ventilated Disc Type	
Rear	Drum Type, Solid Disc Type	
Suspension		
Front	MacPherson strut type	
Rear	Coupled torsion beam axle	
Tire		

17"(225/45R17), 16"(205/55R16), 15"(195/65R15)

Dimensions		
Head room (mm)	Front/Rear	989(1,030) / 947
Leg room (mm)	Front/Rear	1,074 / 964
Shoulder room (mm)	Front/Rear	1,434 / 1,412

• Above values are based on internal testing results and are subject to change after final validation.

• Model specification may vary depending on sales region and country.

• Some of the equipment illustrated or described in this catalog may not be supplied as standard equipment and may be available at extra cost.

• Hyundai Motor Company reserves the right to change specifications and equipment without prior notice.

• The color plates shown may vary slightly from the actual colors due to the limitations of the printing process.

• Please consult your dealer for full information and availability on colors and trims.

Wheel Tread
Overall WidthS33(1,579)
1,825Wheelbase
Overall LengthWheelbase
Coverall CengthCoveral
Coverall CengthOverall HeightWheel Tread
1,430Wheel Tread
1,604(1,590)
0,825

Unit : mm, Wheel tread is based on 15" tires, and the number in parenthesis is based on 17" tires.



Dealer stamp

Hyundai Motor Company http://worldwide.hyundai.com GEN. LHD 2008 ENG. FDCG Copyright © 2020 Hyundai Motor Company. All Rights Reserved.